



GP Patient Experience (Walthamstow Cluster)

### **ABOUT THIS REPORT**

This report examines the patient experience of GP Practices in Walthamstow.

Service categories analysed include 'Appointment Booking' (the ability to get appointments), 'Getting There' (catchment and travel), 'Wait at Appointment '(waiting times and environment), 'Clinical Treatment' (quality of treatment including choice and involvement in decisions), 'Staff Attitude' (attitude of receptionists, clinicians & nurses), 'Administration' (back office/administrative functions) and 'Communication' (advice and information including language and sensory requirements). These categories have been chosen by GP Practice Managers.

### The Coding

The comments have been coded using a nationally recognised coding matrix, which applies issue, care pathway location, and (positive, neutral or negative) sentiment. Quality assurance of coding is ensured through the Healthwatch Waltham Forest Patient Experience Panel.

### The Tables

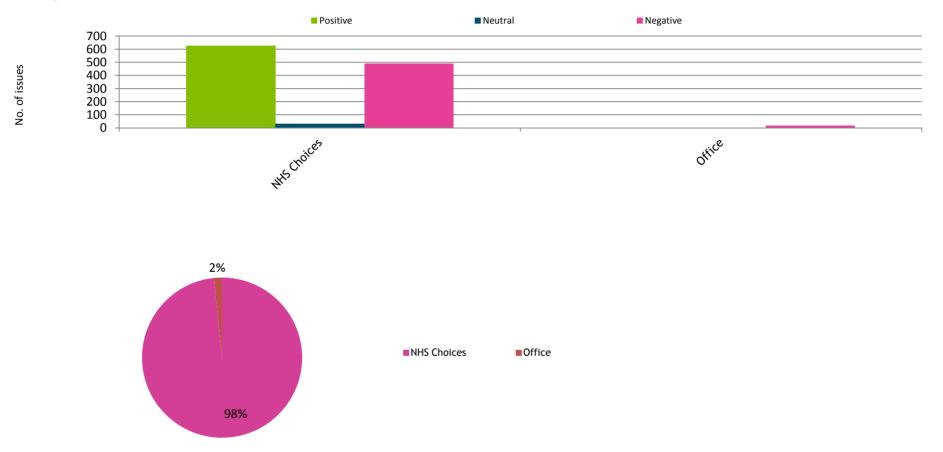
The Practices receiving the largest quantities of issues are displayed at each of the tables. This will mean different Practices feature on different tables, dependent on how many issues have been received on any given topic. See Annex 1 for a summary of all Practices.

#### Disclaimer

The trends within this report are based on service user comments we have obtained from sources outlined in Section 1. Comments obtained from these sources may not be representative of all service users experiences or opinions.

SECTION 1: REPORT CONTENT	1.1: Reporting Period:	
Healthwatch Waltham Forest has identified 1167 issues about local GP services during the reporting period. This report identifies the data origin (Section 1.2), the top trends (Section 2) and analyses each trend (Section 3).	From:01/01/2018To:31/12/2018	

### 1.2: Data Origin



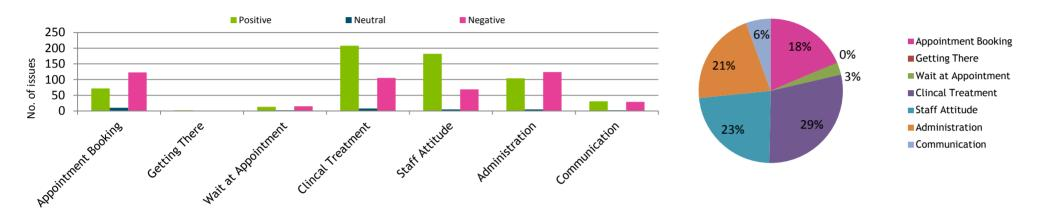
The Data in this Report The majority of comments were obtained through the NHS website.

Please note that comments obtained may not be representative of all service users experiences or opinions.

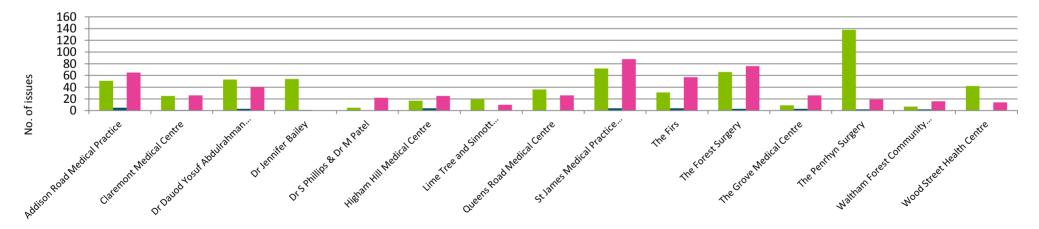
Report Date: 25/01/2019

#### 

#### 2.2 Most Reported Aspects of Service:



#### 2.3 Practices Receiving the Most Issues Overall:

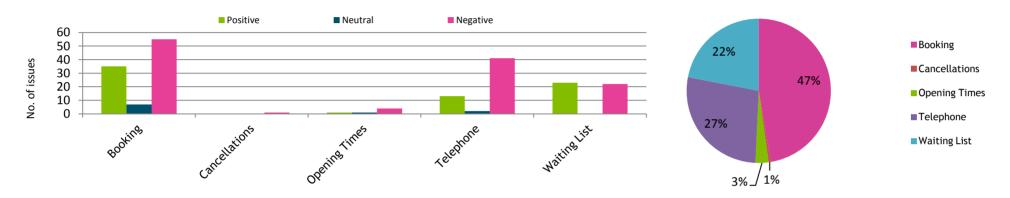


#### Practices

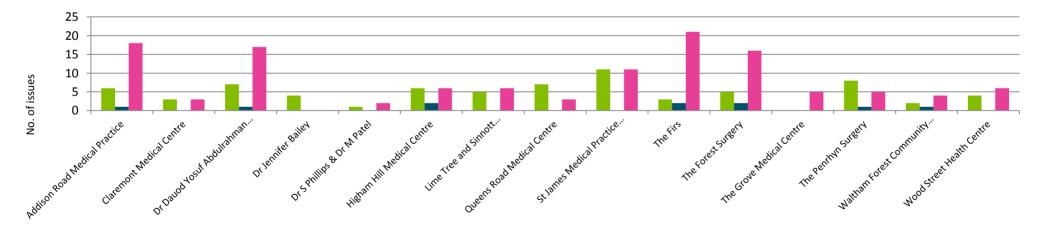
The Penrhyn Surgery receives a notable volume and ratio of positive comments. Comments suggest sentiment at St James Medical Practice, The Forest Surgery and Addison Road Medical Practice is marginally negative.

SECTION 3.1: APPOINTMENT BOOKING	3.1.1 Sentiment:	
	Positive	
Appointment Booking is the largest negative trend overall, with positivity at just 35%.	Neutral	35%
Patients express discontent about booking systems and the inability to get appointments when required. There is also widespread dissatisfaction with telephone systems, which become congested at certain times of day.	Negative	60%

### 3.1.2: All Aspects of Appointment Booking:



### 3.1.3 Practices Receiving the Most Issues Overall:




#### Practices


The Firs, Addison Road Medical Practice, Dr Shantir and The Forest Surgery receive a notable volume and ratio of negative comments.

SECTION 3.2: GETTING THERE	3.2.1 Sentiment:	0%0%
	Positive	
Just 2 comments are about getting to appointments/catchment. Therefore, this is not considered a major issue locally	Neutral	
for patients.	Negative	100%

### 3.2.2: All Aspects of Getting There:



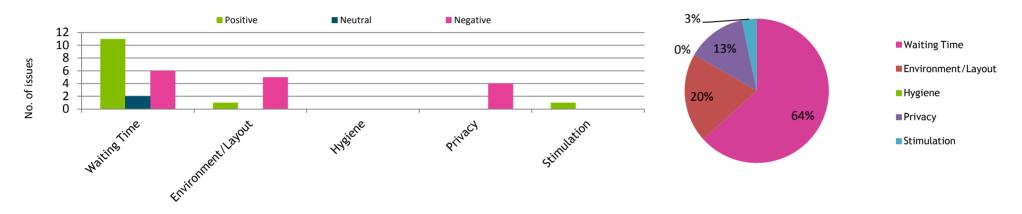
## 3.2.3 Practices Receiving the Most Issues Overall:



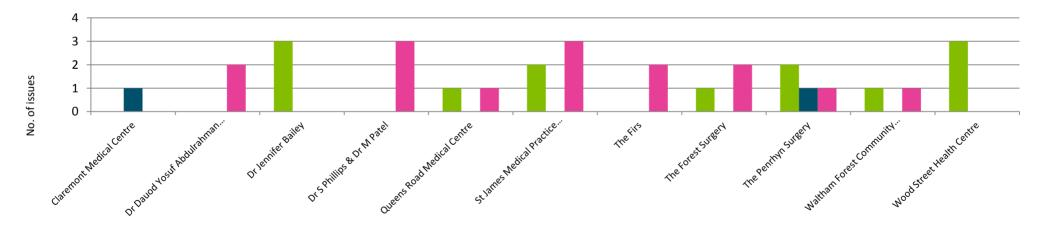
### **Practices** No practices receive a notable quantity of comments.



#### 3.3.2: All Aspects of Wait at Appointment:



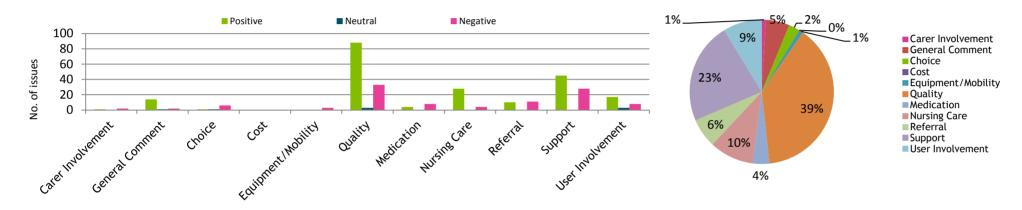
#### 3.3.3 Practices Receiving the Most Issues Overall:



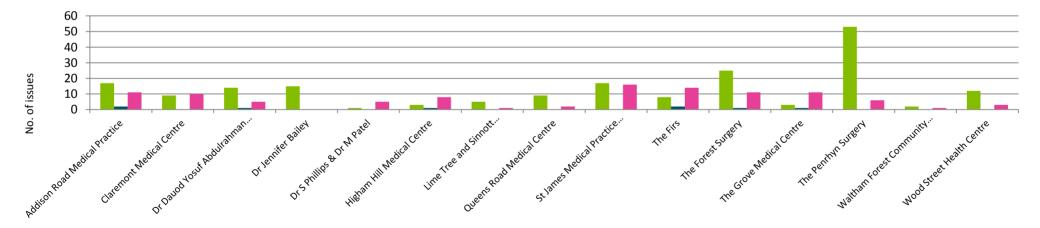
#### **Practices** No practices receive a notable quantity of comments.

#### SECTION 3.4: CLINICAL TREATMENT Receiving 29% of issues overall, Clinical Treatment is the largest trend, and broadly positive in sentiment. Comments suggest patients are largely positive about the quality of treatment and nursing care, with good levels of support and user involvement. Stat Sentiment: Stat Sentiment: Neutral Negative 2%

#### 3.4.2: All Aspects of Clinical Treatment:



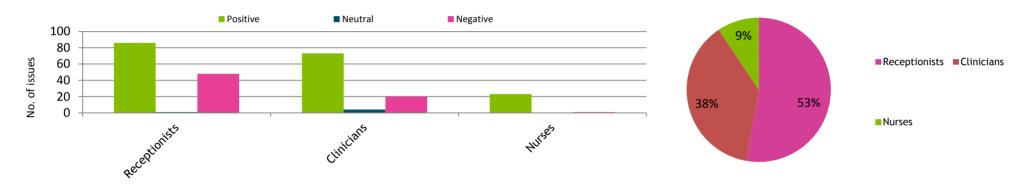
#### 3.4.3 Practices Receiving the Most Issues Overall:



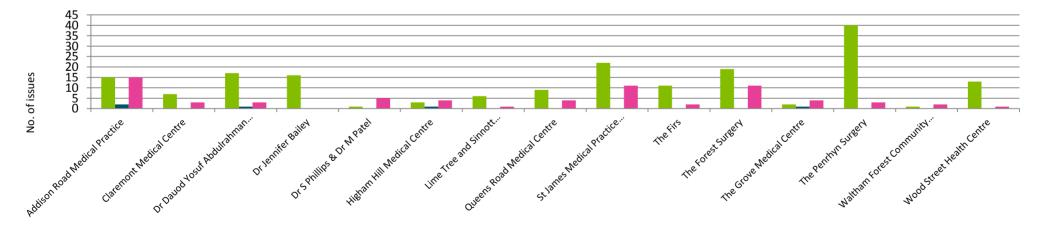
#### **Practices** The Penrhyn Surgery receives a notable volume and ratio of positive comments.

SECTION 3.5: STAFF ATTITUDE	3.5.1 Sentiment:		
		Positive	27%
With 23% of issues overall, patients consider Staff Attitude to be an important aspect of service. Sentiment is clearly positive for Clinicians and Nurses, and broadly so for Receptionists, according to comments.		Neutral	71%
		Negative	/1/3
		2%	

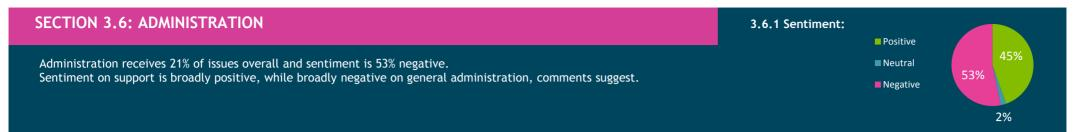
### 3.5.2: All Aspects of Staff Attitude:



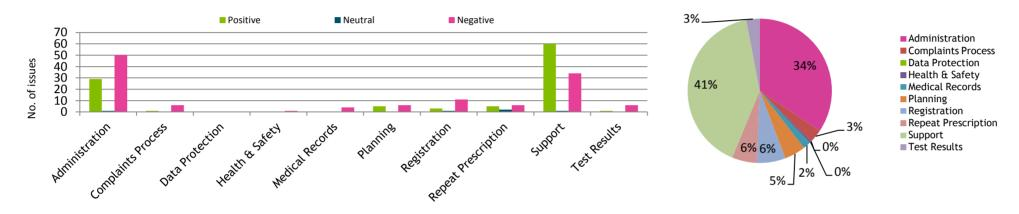
### 3.5.3 Practices Receiving the Most Issues Overall:



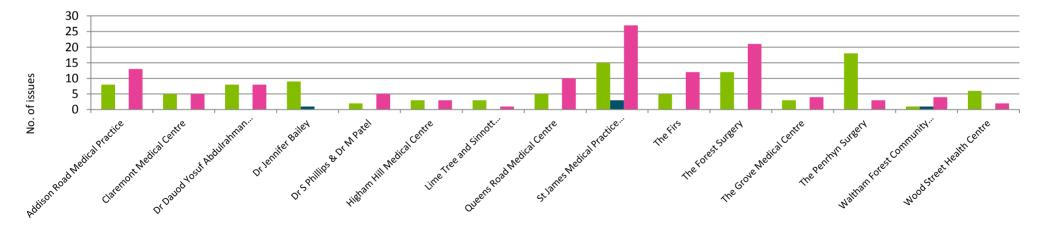
### **Practices** The Penrhyn Surgery receives a notable volume and ratio of positive comments.



#### 3.6.2: All Aspects of Administration:



#### 3.6.3 Practices Receiving the Most Issues Overall:

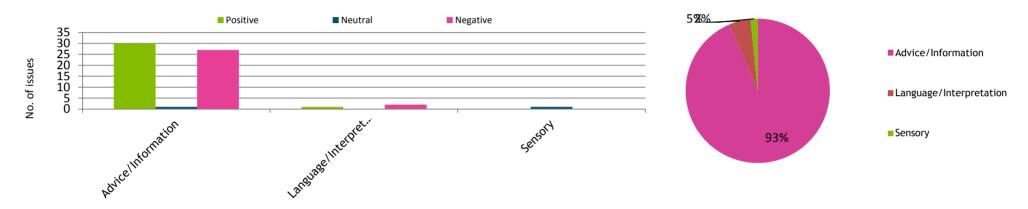


#### Practices

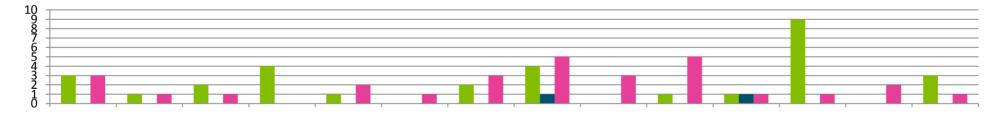
The Penrhyn Surgery receives a notable volume and ratio of positive comments. St James Medical Practice and The Forest Surgery receive a notable volume of negative comments.



### 3.7.2: All Aspects of Communication:



### 3.7.3 Practices Receiving the Most Issues Overall:



**Practices** The Penrhyn Surgery receives a notable volume and ratio of positive comments.

# SECTION 4.1: QUARTERLY BENCHMARK

Comments suggest sentiment has fluctuated moderately at most practices.

4.1.1: Q2 and Q3 Positive Sentiment

