The Experience of GP Services: Forest 8

A trends analysis report by Healthwatch Waltham Forest



Healthwatch is the official consumer champion for users of health and social care services. We listen to people's stories, go od and bad, and report on their collective experience. In this report, we examine the experience of local GP services.

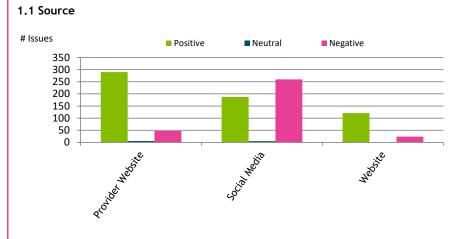
Reporting Period: 1 July 2023 - 30 June 2024

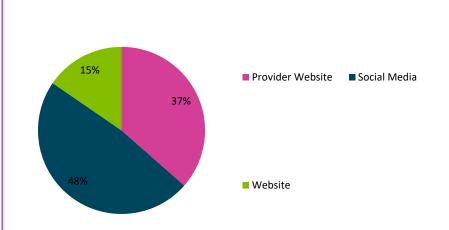


1. Data Source and Conditions/Topics



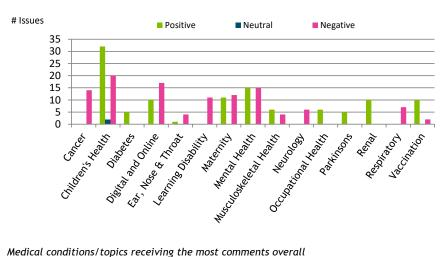


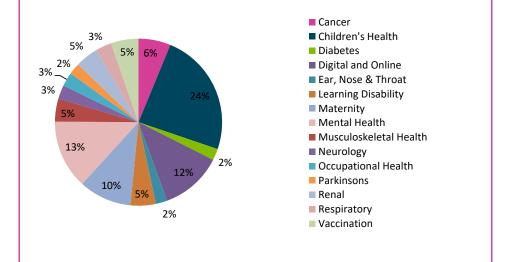




Sources providing the most comments overall

1.2 Stated medical conditions/topics

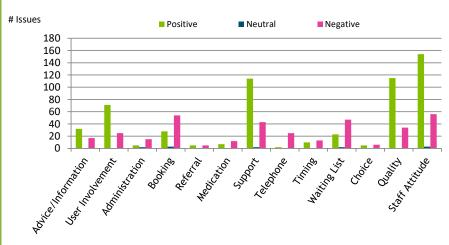




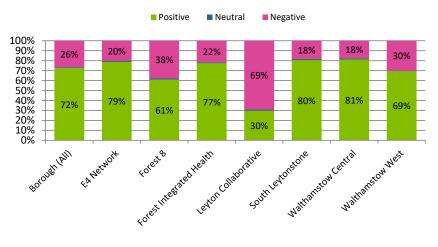
2.1 Overall Themes and Sentiment



2.1.1 Overall, Top Trends: 999 issues from 206 people



2.1.2 Overall, Sentiment by Primary Care Network

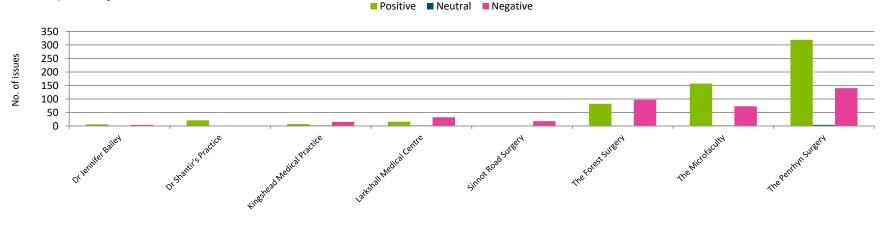


Issues receiving the most comments overall. See pages 12-13 for issue descriptions



2.1.3 Overall, Issues by Practice

Practices receiving the most comments overall









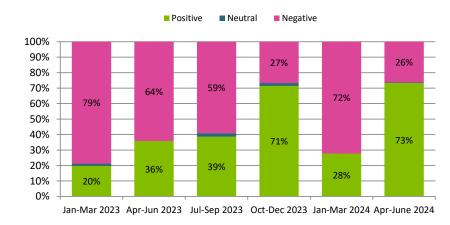




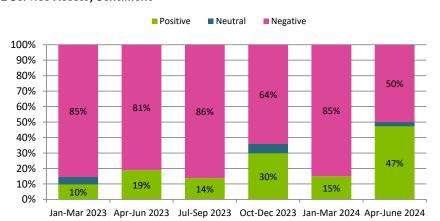
3. Timeline: 18 Month Tracker



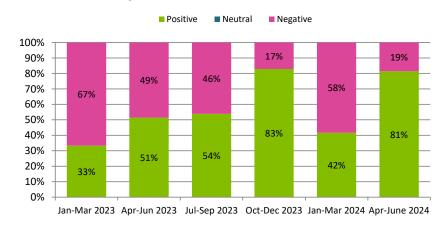
3.1 Overall Sentiment



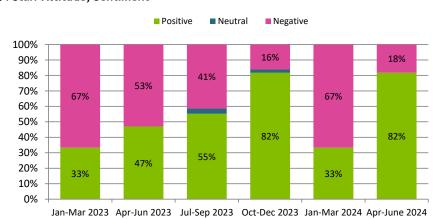
3.2 Service Access, Sentiment



3.3 Treatment and Care, Sentiment



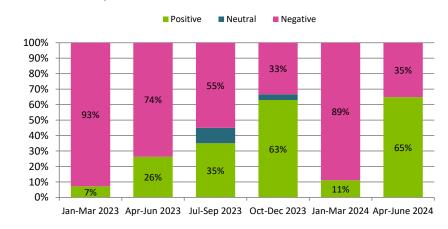
3.4 Staff Attitude, Sentiment



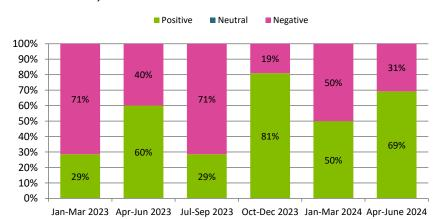
3. Timeline: 18 Month Tracker



3.5 Administration, Sentiment

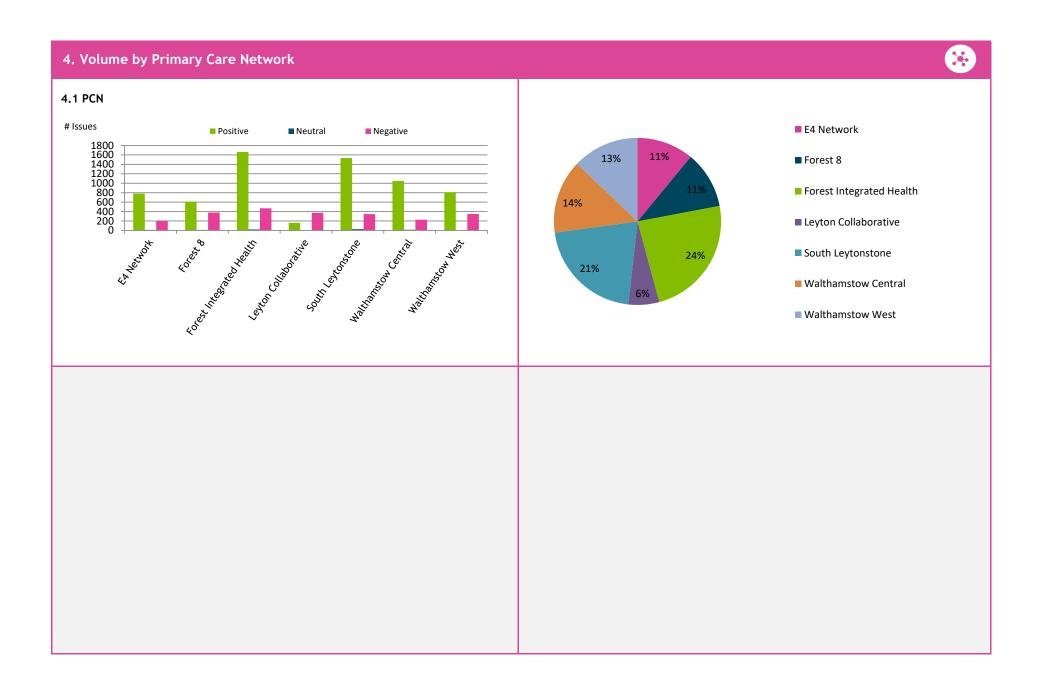


3.6 Communication, Sentiment



3.7 Booking, Snapshot

3.11 Involvement Snapshot



5. Data Table: Number of issues



	Issue Name	Descriptor	# Issues					
	issue Haine	Descriptor	Positive	# 1550 Neutral	Negative	Total		
Patients/Carers	Advice/Information	Communication, including access to advice and information.	32	0	17	49		
	Carer Involvement	Involvement of carers, friends or family members.	6	0	2	8		
	General Comment	A generalised statement (ie; "The doctor was good.")	4	0	2	6		
	User Involvement	Involvement of the service user.	71	0	25	96		
	Administration	Administrative processes and delivery.	5	2	15	22		
	Booking	Ability to book, reschedule or cancel appointments.	28	3	54	85		
	Cancellations	Cancellation of appointment by the service provider.	0	0	1	1		
	Data Protection	General data protection (including GDPR).	0	0	0	0		
<u>v</u>	Referral	Referral to a service.	5	0	5	10		
e E	Medical Records	Management of medical records.	0	0	0	0		
Systems	Medication	Prescription and management of medicines.	7	0	12	19		
σ	Opening Times	Opening times of a service.	0	0	0	0		
	Planning	Leadership and general organisation.	7	0	1	8		
	Registration	Ability to register for a service.	1	0	3	4		
	Support	Levels of support provided.	114	2	43	159		
	Telephone	Ability to contact a service by telephone.	2	0	25	27		
	Timing	Physical timing (ie; length of wait at appointments).	10	0	13	23		
	Waiting List	Length of wait while on a list.	23	2	47	72		
	Choice	General choice.	5	0	6	11		
	Cost	General cost.	0	0	1	1		
S	Language	Language, including terminology.	1	0	2	3		
Values	Nutrition	Provision of sustainance.	0	0	0	0		
	Privacy	Privacy, personal space and property.	0	0	1	1		
	Quality	General quality of a service, or staff.	115	0	34	149		
	Sensory	Deaf/blind or other sensory issues.	1	0	0	1		
	Stimulation	General stimulation, including access to activities.	0	0	0	0		

5. Data Table: Number of issues



	Issue Name	Descriptor		# Issues		
			Positive	Neutral	Negative	Total
Environment	Catchment/Distance	Distance to a service (and catchment area for eligability).	0	0	2	2
	Environment/Layout	Physical environment of a service.	5	0	0	5
	Equipment	General equipment issues.	1	0	1	2
	Hazard	General hazard to safety (ie; a hospital wide infection).	0	0	1	1
	Hygiene	Levels of hygiene and general cleanliness.	6	0	0	6
	Mobility	Physical mobility to, from and within services.	0	0	0	0
	Travel/Parking	Ability to travel or park.	0	0	0	0
Staff	Omission	General omission (ie; transport did not arrive).	0	0	2	2
	Security/Conduct	General security of a service, including conduct of staff.	1	0	1	2
	Staff Attitude	Attitude, compassion and empathy of staff.	154	3	56	213
	Complaints	Ability to log and resolve a complaint.	1	0	2	3
	Staff Training	Training of staff.	3	0	4	7
	Staffing Levels	General availability of staff.	0	0	1	1

Disclaimer:

The trends within this report are based on service user comments we have obtained from sources outlined on Page 2. Comments obtained from these sources may not be representative of all service users experiences or opinions.

Community Insight CRM

12

379

999

Total:

608